## **Asset Sustainability**

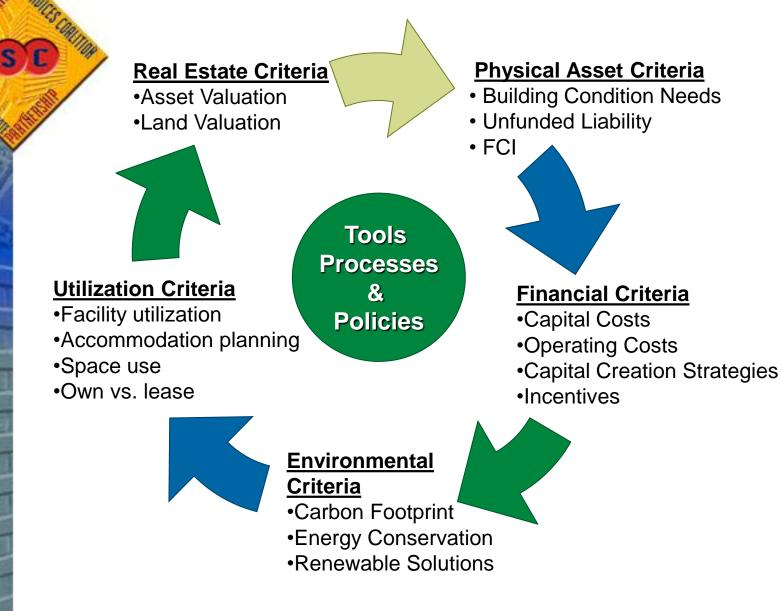
# Intersecting Predictive Life Cycle Forecasts with Energy Performance

• Enhancing the Business Case

E(S)C



## **Decision Development Framework**



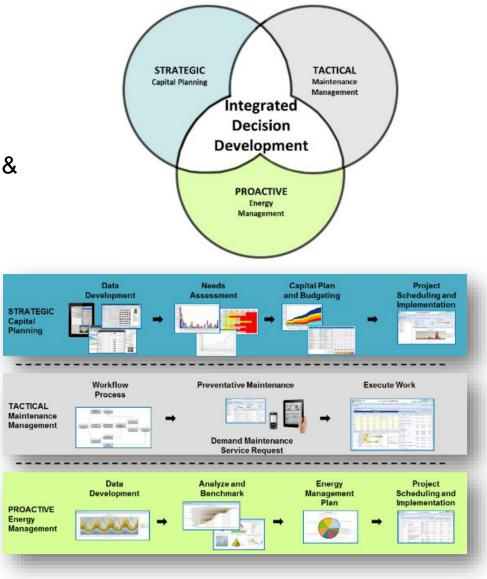
## **Integrated Decision Development**

Financial / Capital Planning Dashboards

S

E

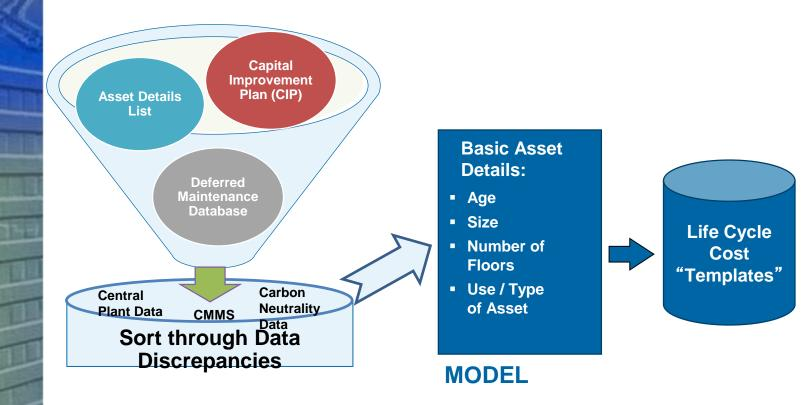
- Maintenance & Service Request mapping
- Energy use and optimization
- Measure Selection Roadmap



## **Data Development**

- Disparate data sources with conflicting information
- Incorporate Life Cycle Predictive
  Analytics

E(S)C



## Next Generation Dashboards / Analytics

Energy
 Analytics and
 Performance

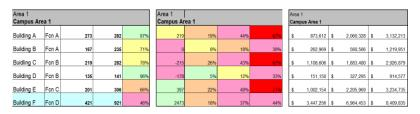
S)C

E(

- Life Cycle
  Needs
- Financial / Risk Base Analytics
- Utilization / Capacity Analytics

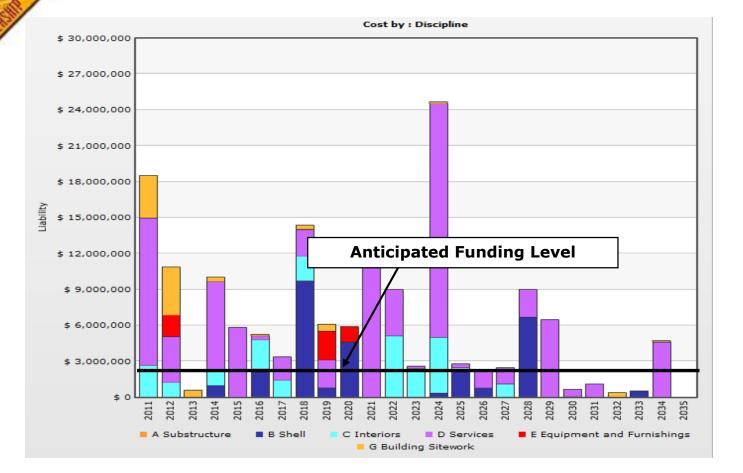


	Facilities Criteria					
Site	FCI	FCI	FCI	2015 to 2019	2020 to 2024	2025 to 2029
Expansion	(Facility	(Facility	(Facility	Cumulative	Cumulative	Cumulative
Potential	Condition	Condition	Condition	(Includes building	(Includes building	(Includes buildin
	Index) 2015	Index) 2020	Index) 2025	& site costs)	& site costs)	& site costs)
	to 2019	to 2024	to 2029			
tion	tion Expansion	Site FCI Expansion (Facility Potential Condition Index) 2015	Site FCI FCI Expansion (Facility (Facility Potential Condition Condition Index) 2015 Index) 2020	Site      FCI      FCI      FCI        ion      Expansion      (Facility      (Facility      (Facility        ont      Potential      Condition      Condition      Condition      Condition        index      2015      Index      2020      Index      2025	Site      FCI      FCI      2015 to 2019        Jon      Expansion      [Facility      (Facility      (Facility      Cumulative        Interview      Condition      Condition      Condition      (Includes building        Interview      2015      Index)      2020      Index)      2025	Site      FCI      FCI      FCI      2015 to 2019      2020 to 2024        Jon      Expansion      (Facility      (Facility      (Facility      Cumulative      Cumulative



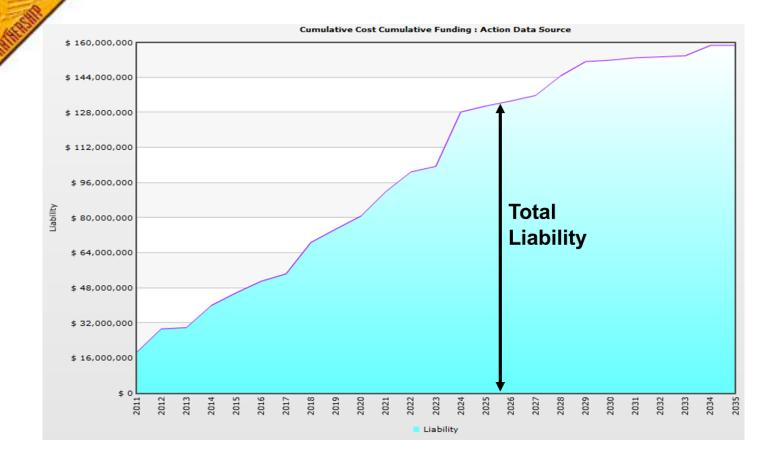


#### **Projected Capital Needs**



S

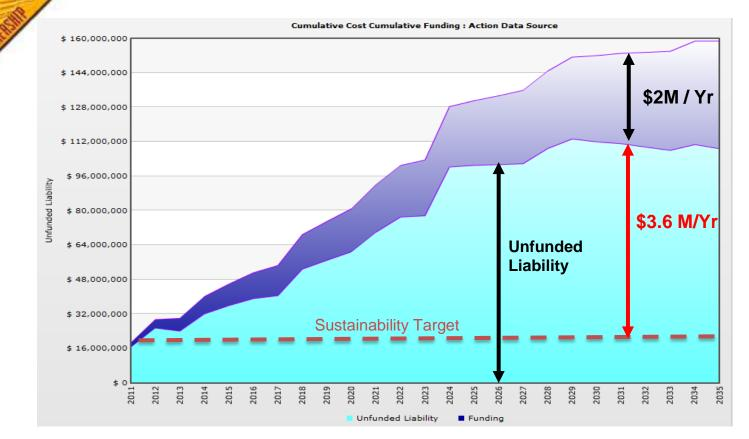
## **Projected Total Liability**



B

S

## **Unfunded Liability**



CS CORITION

S

E

## **Capital Creation Strategies**<sup>™</sup>

#### Leveraged and Bundled Capital Creation Strategies<sup>™</sup>:

- Energy Conservation
- ✓ Deep Retrofits

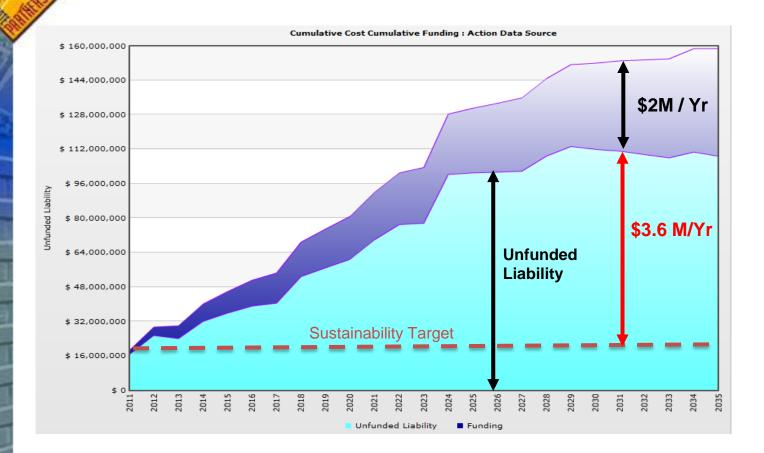
S)C

E(

- ✓ Renewable Solutions
- Maintenance
  Optimization
- ✓ Consolidation Strategies
- ✓ Redevelopment Strategies:



## **Unfunded Liability**

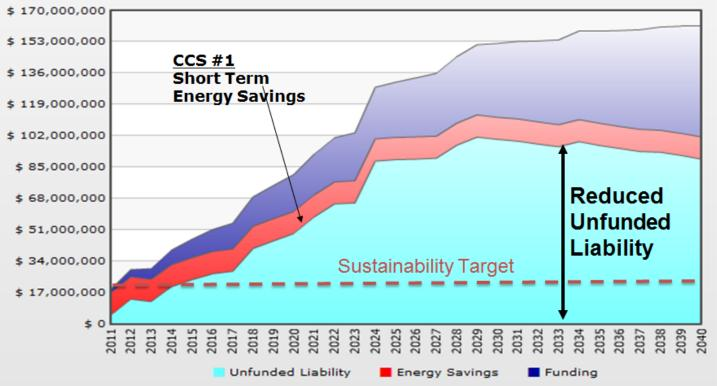


US CORIN

S

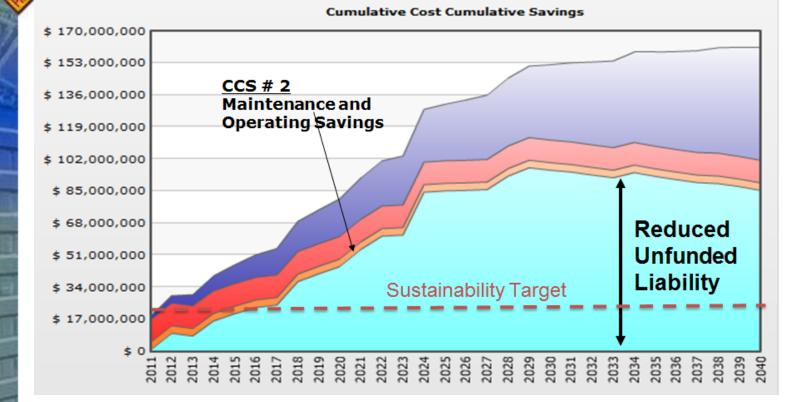
E

**Cumulative Cost Cumulative Savings** 

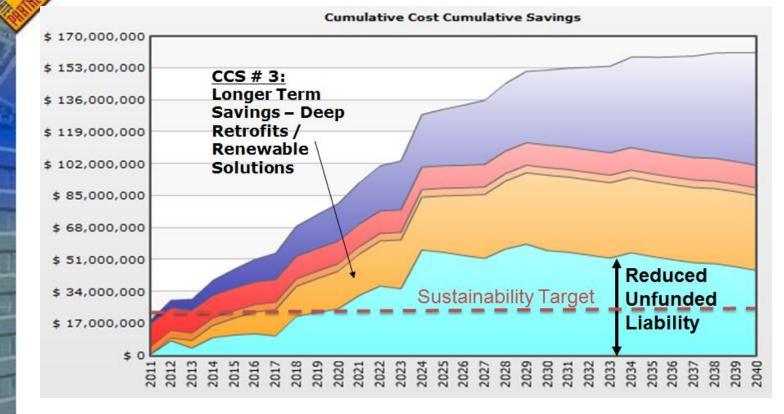


\$

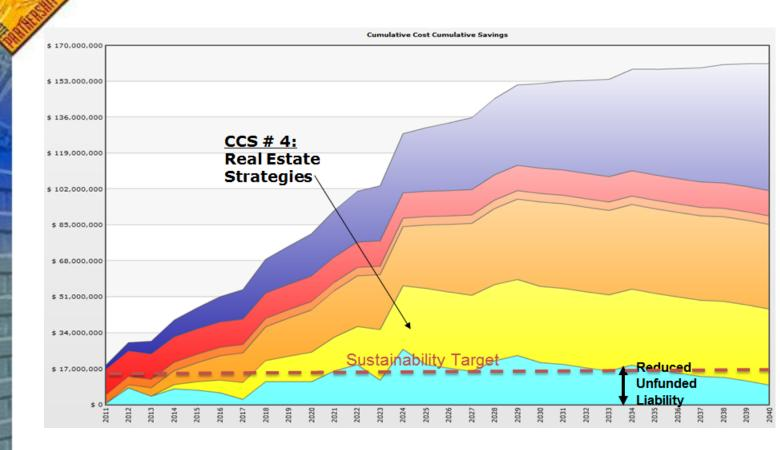
E (



E(S)



E(



CES CORUT

Þ

S

# **THANK YOU!**

E(S)C

**Tim Dettlaff** 

Senior Vice President & General Manager Ameresco Asset Sustainability Group

tdettlaff@ameresco.com

763.208.9951

